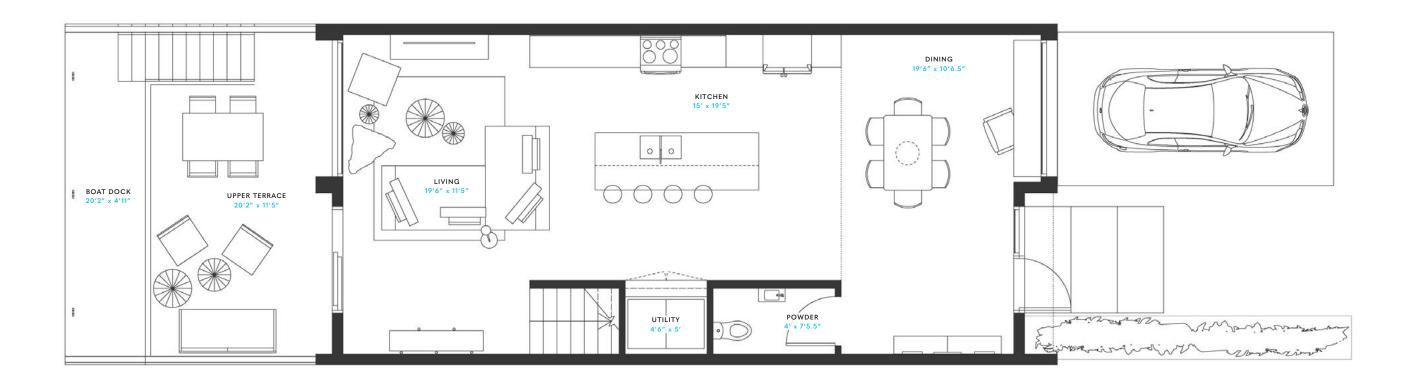
First Floor

Typical Layout





TOTAL COVERED AREA 874 SQ.FT
TOTAL EXTERNAL AREAS 329 SQ.FT

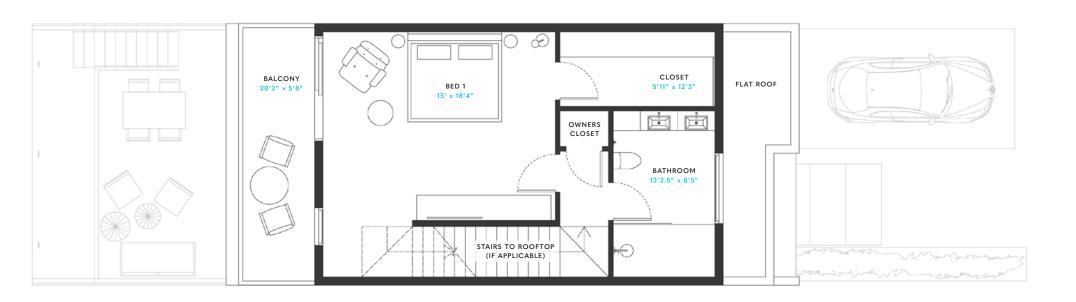
1,203 SQ.FT

TOTAL AREA

Second Floor

1 Bedroom Layout





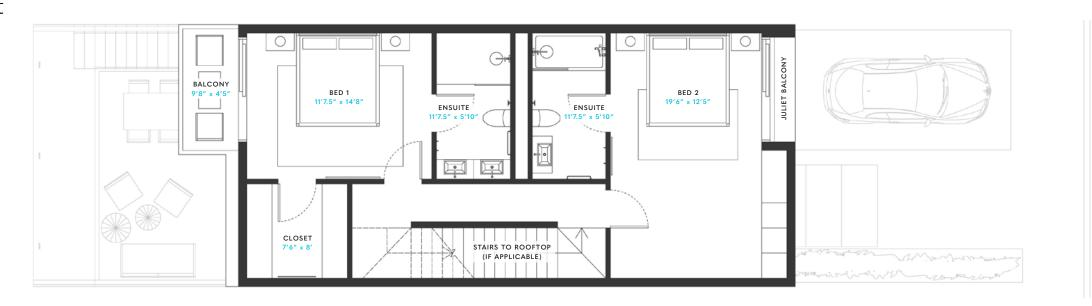
TOTAL COVERED AREA 590 SQ.FT

TOTAL EXTERNAL AREAS 125 SQ.FT

TOTAL AREA 715 SQ.FT

Second Floor

2 Bedroom Layout



TOTAL COVERED AREA 825 SQ.FT

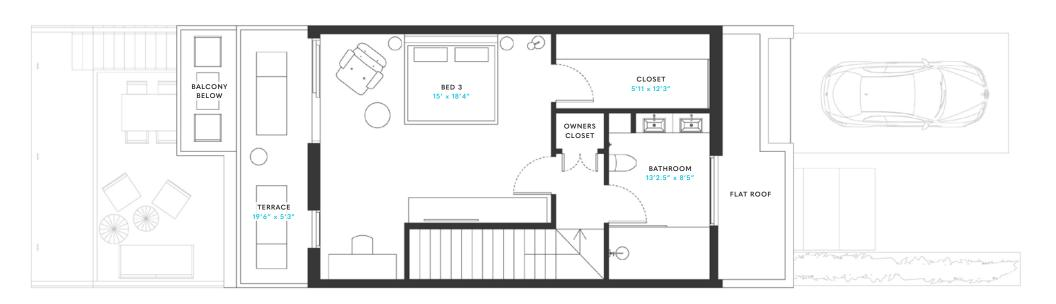
TOTAL EXTERNAL AREAS 49 SQ.FT

TOTAL AREA 874 SQ.FT

Third Floor

3 Bedroom Layout





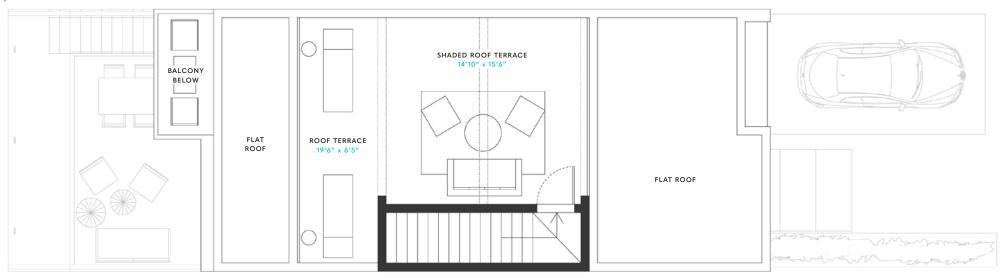
TOTAL COVERED AREA 652 SQ.FT

TOTAL EXTERNAL AREAS 125 SQ.FT

TOTAL AREA 777 SQ.FT

Third Floor (if applicable)

Rooftop Terrace (option)



TOTAL COVERED AREA 84 SQ.FT

TOTAL EXTERNAL AREAS 398 SQ.FT

TOTAL AREA 482 SQ.FT



- 1 2 BEDROOM WITH ROOFTOP
- 2 3 BEDROOM
- 3 1 OR 2 BEDROOM (WITH OR WITHOUT ROOFTOP)
- 4 BOATHOUSE POOL



Specification

1 BEDROOM COVERED AREA 1,464 SQ.FT 1 BEDROOM EXTERNAL AREA 454 SQ.FT 1 BEDROOM TOTAL AREA 1,918 SQ.FT 2 BEDROOM COVERED AREA 1,699 SQ.FT 2 BEDROOM EXTERNAL AREA 378 SQ.FT 2 BEDROOM TOTAL AREA 2,077 SQ.FT 2,336 SQ.FT 3 BEDROOM COVERED AREA 3 BEDROOM EXTERNAL AREA 503 SQ.FT 3 BEDROOM TOTAL AREA 2,839 SQ.FT

